Department of Health

FY 2012 Revised and FY 2013 Governor's Recommendation House Finance Committee March 13, 2012

Vision and Mission

- "All people in Rhode Island will have the opportunity to live a safe and healthy life in a safe and healthy community"
- □ "Protect and promote the health of Rhode Islanders"

Programs

- Central Management
- □ Community, Family Health & Equity
- Environmental and Health ServicesRegulations
- ☐ Health Laboratories
- Infectious Disease and Epidemiology
- □ Public Health Information
- Medical Examiner

Recommended General Revenues

In millions	FY 2012	FY 2013
Enacted	\$24.2	\$24.2
Request	25.5	26.5
Governor	\$24.6	\$24.5
Change to Enacted	\$0.4	\$0.3
Change to Request	(\$0.9)	(\$2.0)

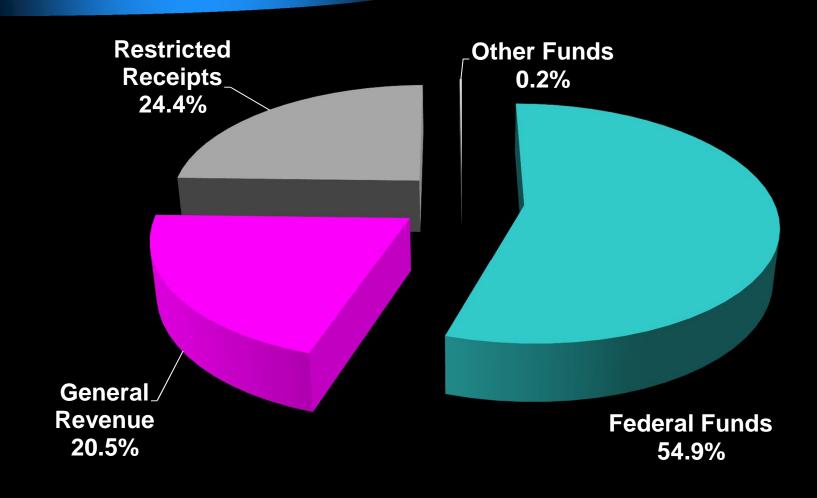
Recommended General Revenues

Change to Enacted (millions)	FY 2012	FY 2013
Salaries and Benefits	\$1.1	\$4.1
New Food Inspectors	_	0.5
Communicable Diseases	0.1	(0.5)
Electronic Health Records	(0.1)	-
Contracted Medical Examiners	0.1	(0.1)
All Other Changes	(0.8)	(3.7)
Total Changes	<i>\$0.4</i>	<i>\$0.3</i>

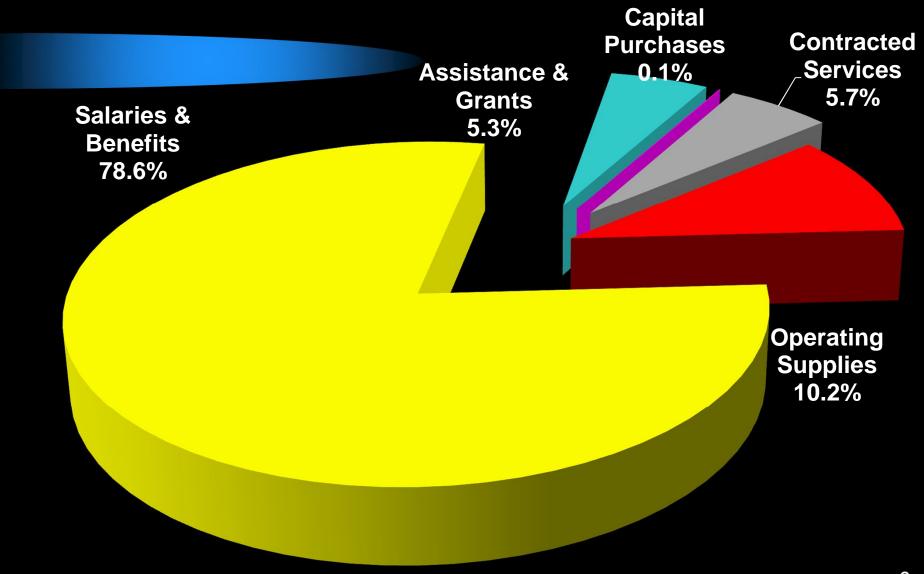
Recommended All Funds

In millions	FY 2012	FY 2013
Enacted	\$110.2	\$110.2
Request	127.2	121.9
Governor	\$126.0	\$119.6
Change to Enacted	\$15.8	\$9.4
Change to Request	(\$1.2)	(\$2.3)

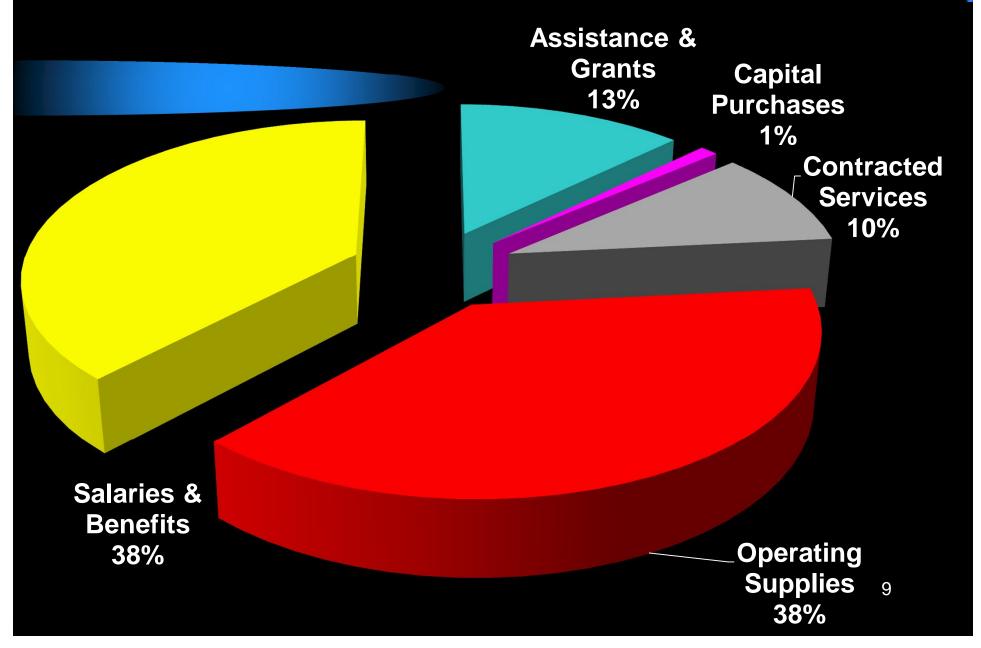
FY 2013 Governor By Source



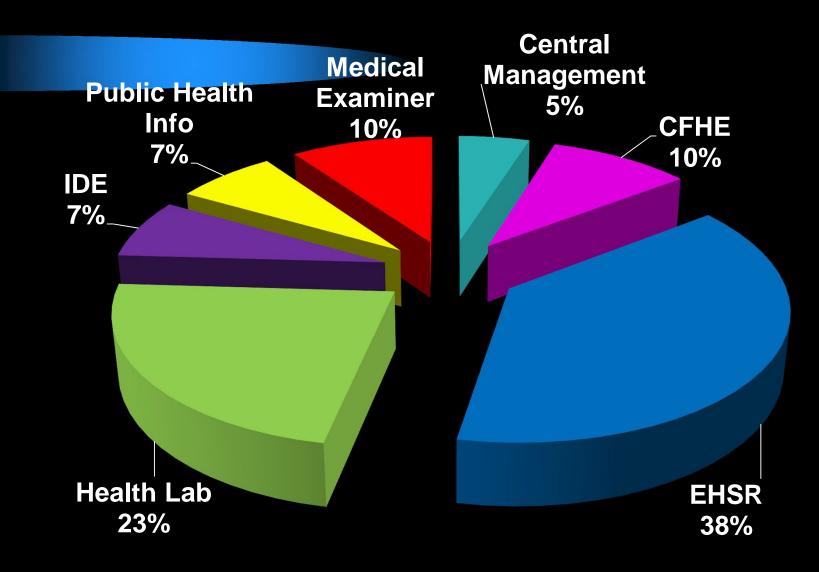
General Revenues by Category



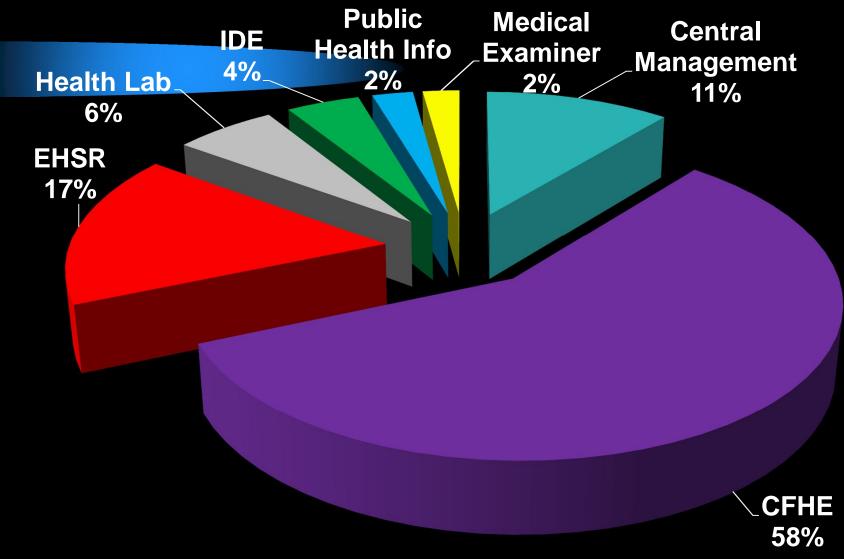
All Funds by Category



General Revenues by Program



All Funds by Program



Governor's Recommendation

- □ Agencies used pre-reform retirement rates when preparing their budgets
 - Governor's budget adjusts rates to reflect new, lower costs and reduces general revenues expenses
 - Savings from other sources shifted to unidentified operating expenses
 - For DOH these total approx. \$2.3 million
 - Some may be available to offset state costs

	FY 2012	FY 2013
Enacted	426.3	426.3
Request	426.3	426.3
Governor	422.3	423.3
Chg to Enacted	(4.0)	(3.0)
Chg to Request	(4.0)	(3.0)
Filled as of 3/10/12	39	7.6

- □ 3.0 less than enacted
- □ Reflects the transfer of 3.0 positions to the Executive Office of Health and Human Services
- □ 1.0 position to the Dept. of Human Services
- ☐ Elimination of 8.0 positions in the Health Laboratories Program
- □ Adds 3.0 positions for the Race to the Top Early Learning Challenge Grant
- 6.0 new food inspector positions

- The 2011 Assembly included \$0.3 million from general revenues for 3.0 additional food inspectors
 - □ All filled in FY 2012
 - Budget includes \$0.5 million from general revenues for 6.0 new food inspector positions
 - □ Funds 3.0 as of October 1, 2012, with the remaining 3.0 funded as of April 1, 2013

- Governor's budget eliminates 8.0 positions in the Health Lab
 - 3.0 forensic scientists, 1.0 supervisor of forensic science, 1.0 principal clinical lab scientist, 1.0 forensic scientist associate, 1.0 supervisor of breath analysis & 1.0 inspector of breath analysis
 - Recommendation assumes several cost cutting measures in the Health Laboratories program

- □ Lab Staffing reduction
 - Part of an on-going assessment of laboratory functions
 - Duties assigned to eliminated positions would be absorbed by remaining staff, reduced or eliminated
 - Budget does not specify which procedures and regulations would be affected by this reduction
 - Governor submitted an amendment on March 12th
 to reverse this action

Governor Recommended Staffing

	FY 2012	FY 2013	Change to
Program	Enacted	Governor	Enacted
Central Mgmt	51.8	58.0	6.2
Community, Family Health & Equity	117.0	127.9	10.9
Env. Health & Regs.	132.9	125.4	(7.5)
Health Lab	61.5	48.4	(13.1)
Infectious Disease	24.1	27.3	3.2
Public Health Info.	22.6	20.9	(1.7)
Medical Examiner	16.4	15.4	(1.0)
Total FTE's	426.3	423.3	(3.0) ₁₈

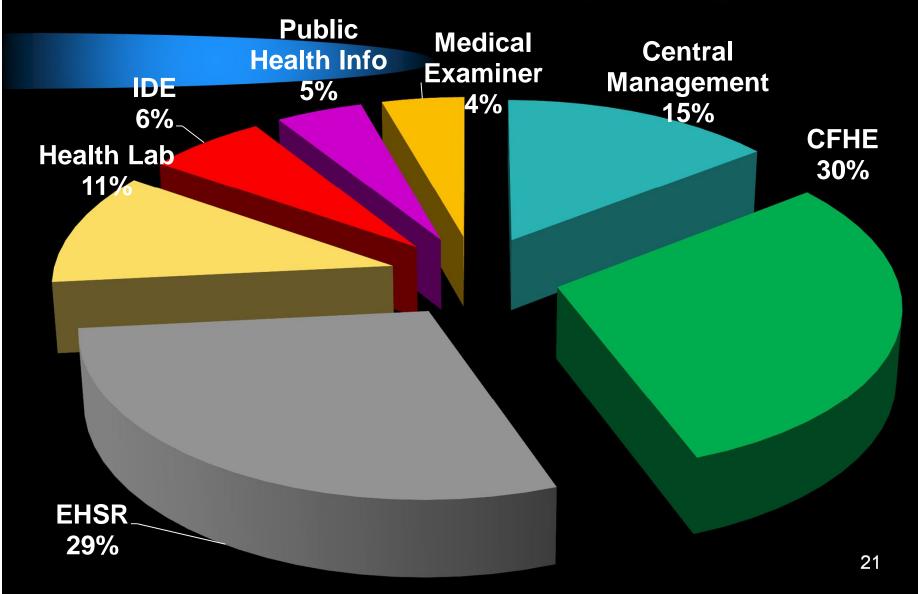
Salaries and Benefits

- ☐ Governor recommends \$45.6 million
- \$4.4 million more than enacted
 - □ \$1.4 million from general revenues
- □ \$3.6 million less than requested
 - Primarily due to retirement rate change
- Assumes \$0.6 million of turnover savings
 - \$1.1 million less than enacted

Salaries and Benefits

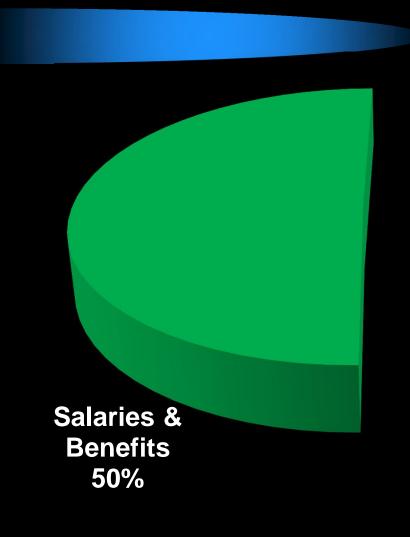
In Millions	General Rev.	All Funds
Central Management	\$0.8	\$6.6
Community, Family, Health & Equity	\$1.7	\$13.6
Environmental Health Services & Regulations	\$8.3	\$13.2
Health Lab	\$4.0	\$5.1
Infectious Disease	\$1.0	\$2.9
Public Health Info.	\$1.5	\$2.1
Medical Examiner	\$2.0	\$2.0

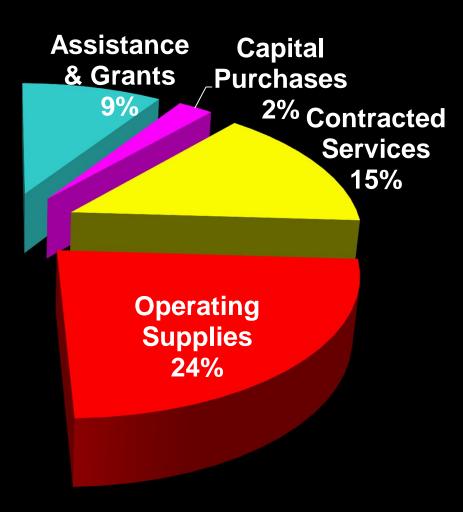
Salaries and Benefits by Program



- ☐ Director's Office
- ☐ Emergency Preparedness
- ☐ Administrative Functions
 - Budgeting & finance, human resources, information systems and overall administrative services
- ☐ Public Health Policy
 - Information through the media, program and policy development, performance measures

Millions		FY 2012 Gov Rev		Change to Enacted
General Rev.	\$1.4	\$1.2	\$1.2	\$(0.2)
Federal Funds	10.2	10.2	8.5	(1.7)
Restricted Rec.	3.5	3.1	3.4	(0.1)
Total	\$15.1	\$14.4	\$13.1	(\$2.0)



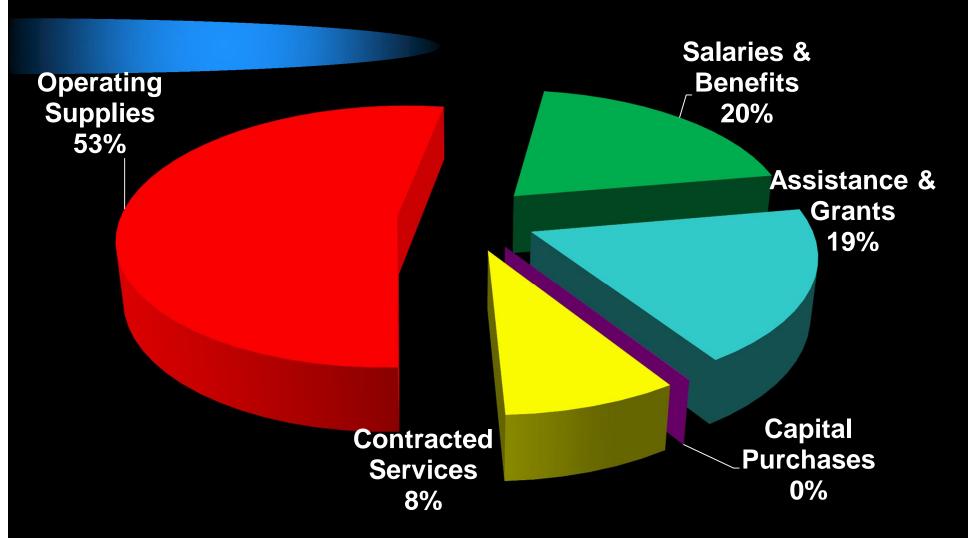


- ☐ Community Service Grants
 - □ Governor's recommendation includes a 25% reduction to all grants
 - □ 11 separate grants
 - □ Total of \$394,009 for FY 2013 reflects a reduction of \$131,377
 - House Finance Committee to hold hearings on these grants in the coming weeks

- Develop and advocate policies for prevention and promoting healthy lifestyles and improving access to primary care
- Assure healthy child development
- Reduce prevent and control chronic diseases and disabilities
- Perinatal and early childhood health

- Chronic Care and Disease Management
- Healthy Homes and Environment
- Health promotion and wellness
- Eliminate health disparities
- Prevention services

	FY 2012	FY 2012	FY 2013	Change
Millions	Enacted	Revised	Gov.	to Enac.
General Rev.	\$2.6	\$2.5	\$2.4	(\$0.2)
Federal Funds	36.6	50.7	44.9	8.3
Restricted Rec.	18.9	20.4	21.5	2.6
Other Funds	0.1	0.2	0.2	0.1
Total	\$58.2	\$73.8	\$69.0	\$10.8



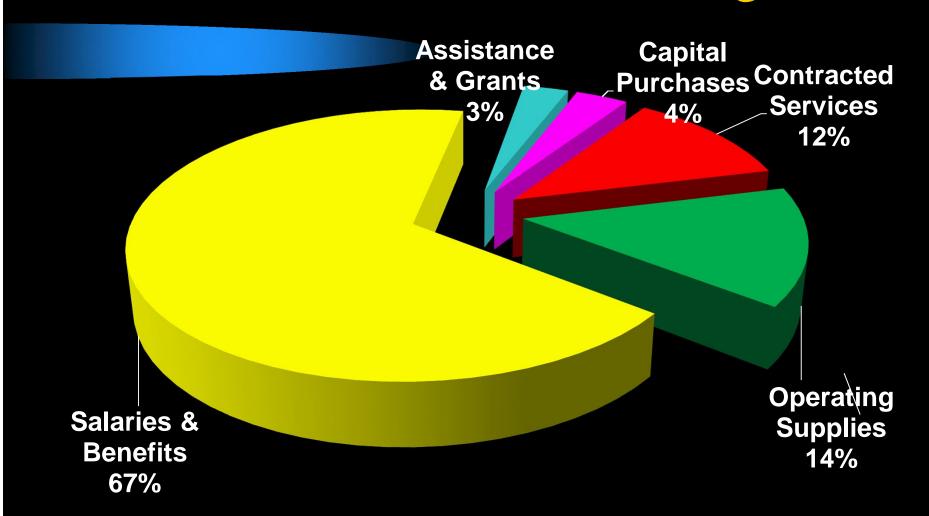
- □ Federal Funds
 - \$4.8 million more for Infant and Early Childhood Development
 - \$6.5 million more for Immunizations
 - \$0.8 million more for Obesity prevention policies
 - Reflects revised awards and expenditures

- □ Race to the Top
 - December 2011, state was awarded \$50.0
 million from federal Race to the Top funds
 - Improve education for pre-school students
 - Budget includes \$0.3 million
 - Reflects the addition of 2.0 senior human service specialists and 1.0 senior health promotion specialist

- Regulation & oversight of health services delivery
 - Enforcing minimum standards through licensure
 - -Health professionals regulation
 - -Facilities regulation
 - -Managed care regulations
 - -Health systems development
 - Hospital conversion/mergers program
 - Certification and complaint investigation

- ☐ Population-based activities related to environment, safe food & potable water
 - Operates licensure and inspection programs to assure minimal standards are met with respect to food, water and radiation sources related to:
 - -Drinking water quality
 - Food protection
 - -Radiologic health

	FY 2012	FY 2012	FY 2013	
millions	Enacted	Revised	Governor	Change
General Rev.	\$8.5	\$8.8	\$9.4	\$0.9
Federal Funds	5.4	5.7	5.9	0.5
Restricted Rec.	4.4	4.2	4.4	_
Total	\$18.3	\$18.7	\$19.7	\$1.4



Health Lab

- ☐ Provides lab services to state and municipal agencies, health care providers and individuals
 - Testing for all contagious diseases
 - HIV, STDs, TB, West Nile, Lyme, SARS, rubella & other pathogens related to bioterrorism
 - Lead poisoning testing
 - Analysis of food products, drinking water and wastewater and air for contaminants

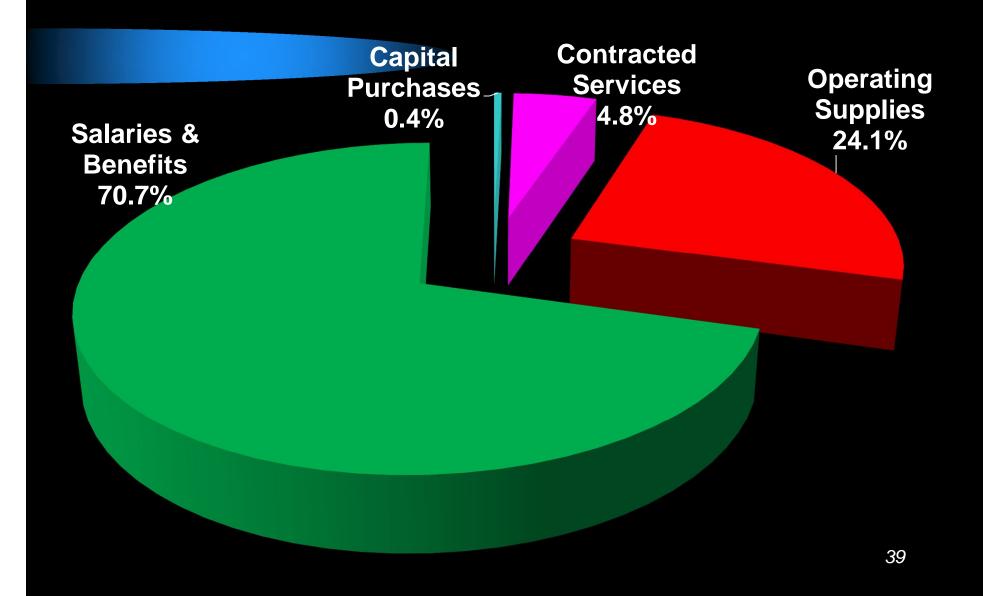
Health Lab

- □ Public health emergencies −
 - Man-made, natural, epidemics, environmental, bio-terrorism and chemical terrorism
- ☐ Training police officers to administer breath-testing and certification of those instruments
- Forensics
 - DNA, DUI, toxicology, drug testing

Health Lab

	FY 2012	FY 2012	FY 2013	
Millions	Enacted	Revised	Governor	Change
General Rev.	\$6.0	\$6.3	\$5.6	(\$0.4)
Federal Funds	1.8	2.0	1.6	(0.2)
Total	\$7.8	\$8.3	\$7.2	(\$0.6)

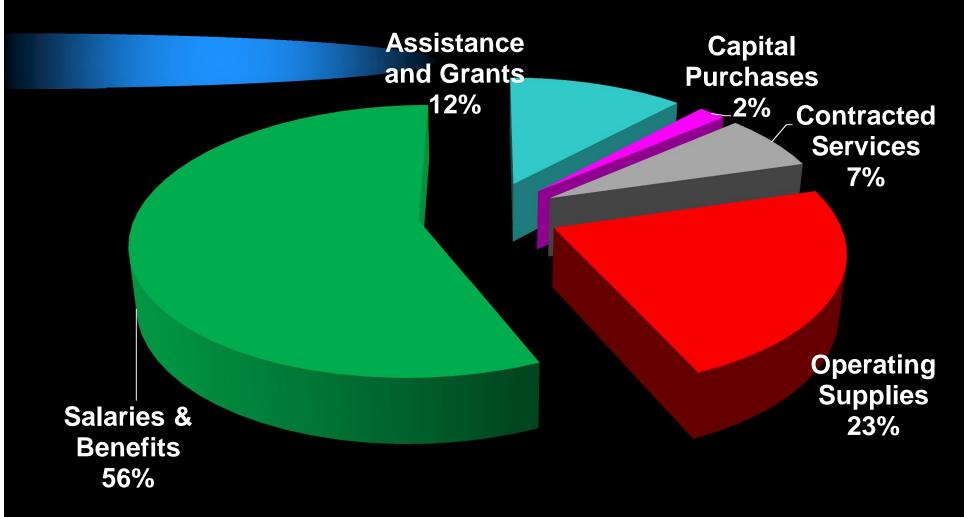
Health Lab



- Responsible for major areas of 85 reportable infectious diseases
- ☐ Surveillance and prevention of key diseases
- ☐ Control of disease outbreaks
- ☐ Public and health professional education
- ☐ Targets prevention strategies for at risk groups

- ☐ Operates a TB control program
- ☐ Trained in the incident command system to combat major disease outbreaks
- ☐ Administer and manage state information for the National Disease Surveillance System

Millions		FY 2012 Revised	FY 2013 Governor	Change
General Rev.	\$2.1	\$1.8	\$1.8	(\$0.3)
Federal Funds	3.0	3.4	3.4	0.4
Total	\$5.1	\$5.1	\$5.2	\$0.1



- □ Communicable Diseases
- ☐ STDs, rabies, smallpox
- □ \$0.5 million less from general revenues
 - \$0.2 million less due to Whitmarsh STD clinic closure
 - \$0.3 million less due to availability of federal funds for membership in national STD monitoring database

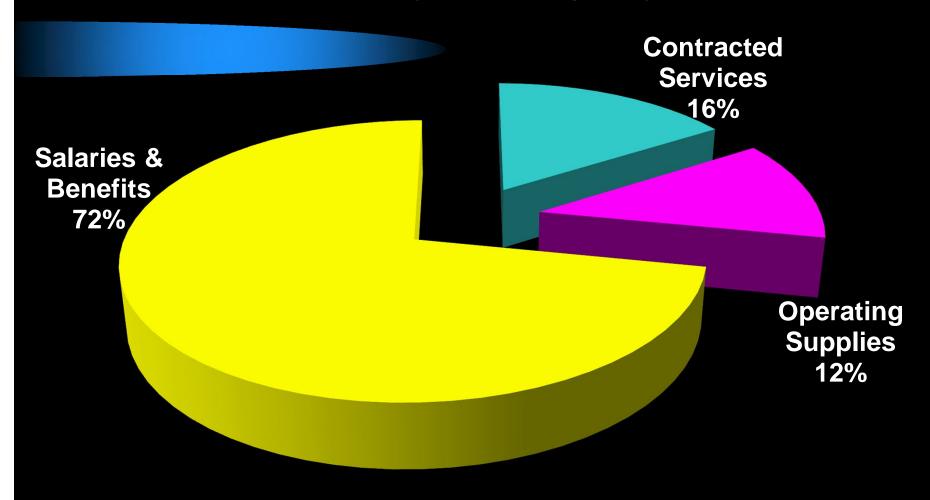
- ☐ Center for health data and analysis
 - Assure health data quality
 - Monitor health status and health care quality
 - Support public health initiatives thru public reporting

- ☐ Vital Records
 - ☐ Issue certified copies of vital records
 - Administer & maintain state vital record system
 - Collect, analyze, report data related to births, deaths, marriages, divorce & other health related statistics

- ☐ Health Information Technology
 - Developing the health information exchange (HIE)
 - Allows the sharing of critical health information to improve the quality and safety of care
 - Promoting the adoption of electronic medical records and e-prescribing

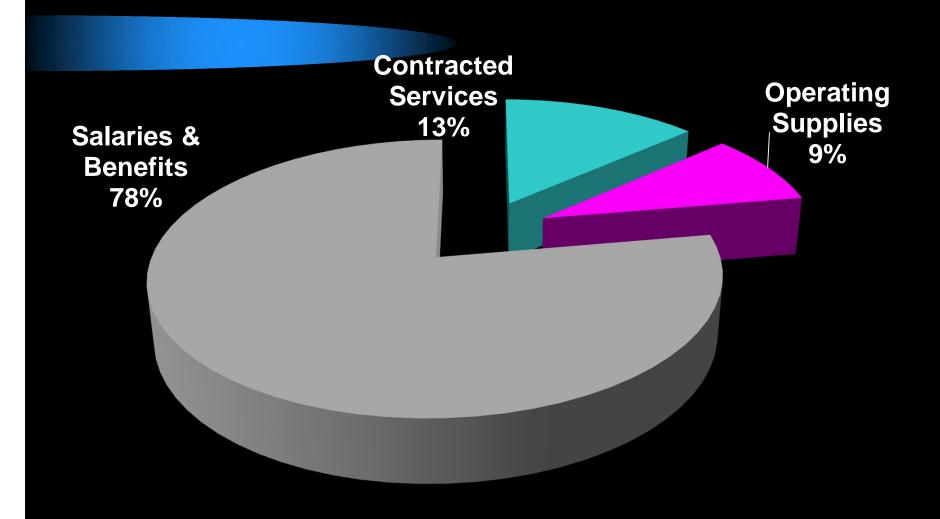
		FY 2012		
Millions	Enacted	Revised	Governor	Change
General Rev.	\$1.6	\$1.6	\$1.7	\$0.1
Federal Funds	1.9	1.4	1.2	(0.7)
Total	\$3.5	\$3.0	\$2.9	(\$0.6)

Public Health by Category



- ☐ To achieve and maintain national standards:
 - Investigate and determine manner and circumstance of death
 - Certify the cause of death in unnatural cases, sudden and unexpected deaths and deaths which are otherwise unexplained
 - Continue education and research programs

	FY 2012	FY 2012	FY 2013	
Millions	Enacted	Revised	Governor	Change
General Rev.	\$2.0	\$2.4	\$2.4	\$0.4
Federal Funds	0.2	0.2	0.2	-
Total	\$2.2	\$2.6	\$2.6	\$0.4



- ☐ Filled two vacant positions at beginning of FY 2012
 - Chief medical examiner
 - Assistant medical examiner
- Subsequently another assistant medical examiner position became vacant
- □ The Governor recommends \$97,450 less than requested to reflect historical spending patterns and availability of current staffing for examinations

Article 9 - Fees

- Makes numerous changes to current law
- Establishes fees for professional licenses
- Changes include the increasing and decreasing of fees
- FY 2013 Budget includes \$1.5 million of additional general revenues through these changes

Article 9 - Fees

- □ Regulatory changes would generate \$1.2 million
- ☐ Statutory changes would generate \$0.3 million
- □ Also adds a \$50.00 fee for license verification letters
 - Due to a lack of reliable data, the Governor has not included the additional revenue, which could be as high as \$0.3 million

Department of Health

FY 2012 Revised and FY 2013 Governor's Recommendation House Finance Committee March 13, 2012